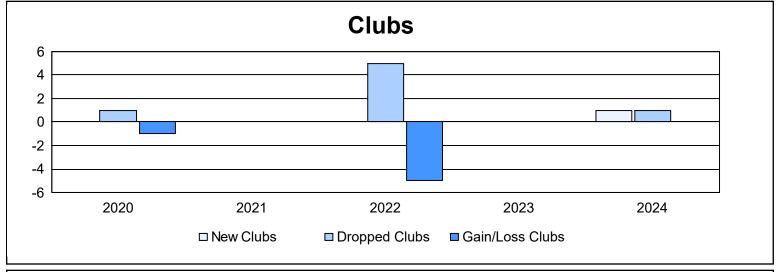
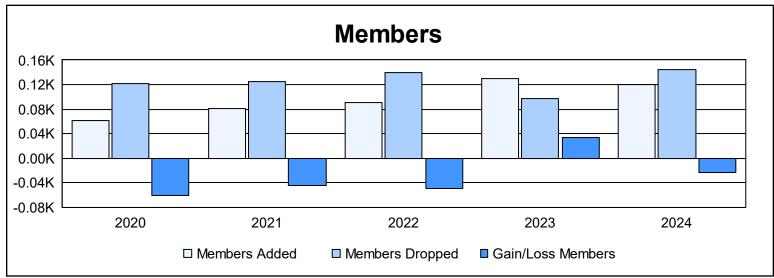
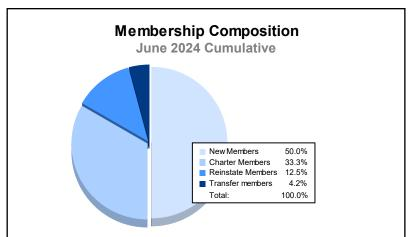
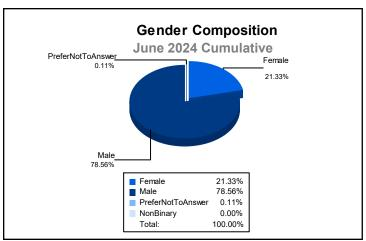
District 15 As of June 2024 Cumulative

Year	New Clubs	Dropped Clubs	Gain/ Loss Clubs	New Members	Charter Members	Reinstate Members	Transfer Members	Total Member Added	Total Members Dropped	Gain/ Loss Members
2019-2020	0	1	-1	57	0	1	3	61	121	-60
2020-2021	0	0	0	64	0	11	6	81	125	-44
2021-2022	0	5	-5	72	0	13	5	90	139	-49
2022-2023	0	0	0	80	2	45	3	130	97	33
2023-2024	1	1	0	60	40	15	5	120	144	-24
Average	0	1	-1	67	8	17	4	96	125	-29









MBR0065 Page 2 of 2 9/11/2024 1:35:37PM